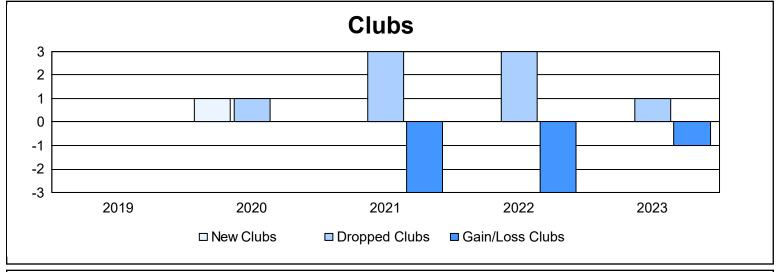
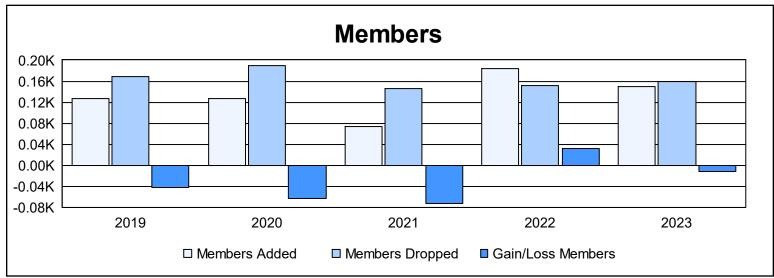
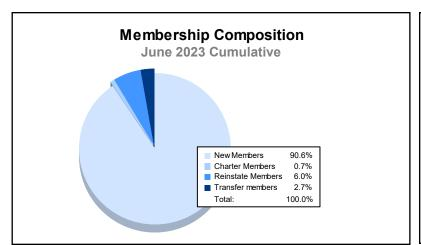
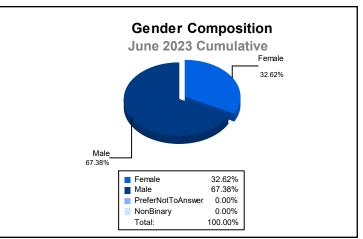
District 10 As of June 2023 Cumulative

Year	New Clubs	Dropped Clubs	Gain/ Loss Clubs	New Members	Charter Members	Reinstate Members	Transfer Members	Total Member Added	Total Members Dropped	Gain/ Loss Members
2018-2019	0	0	0	96	0	26	4	126	169	-43
2019-2020	1	1	0	88	22	6	10	126	189	-63
2020-2021	0	3	-3	65	1	6	1	73	146	-73
2021-2022	0	3	-3	169	0	8	6	183	152	31
2022-2023	0	1	-1	135	1	9	4	149	160	-11
Average	0	2	-1	111	5	11	5	131	163	-32









MBR0065 Page 2 of 2 3/6/2024 2:30:31PM